Series MatchCon 180° Female Box Header w. and w/o Lock, (1.27mm Pitch) TH

Specifications

Insulation Resistance: $1,000M\Omega$ min.

Withstanding Voltage: 500V ACrms for 1 minute

Contact Resistance: $20m\Omega$ max. Current Rating: 1.0A AC/DC Voltage Rating: 30V AC/DC Operating Temp. Range: -40° C to $+105^{\circ}$ C

Materials and Finish

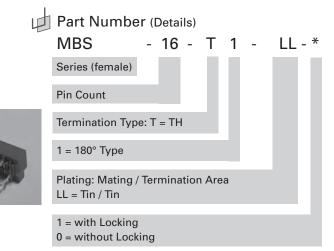
Insulator: High Temperature Plastic UL94V-0

Contacts: Phosphor Bronze

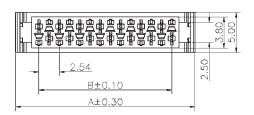
Plating: Tin over Nickel (matt finish)

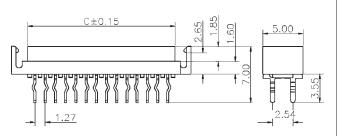
Features

- 1.27mm staggered centre line
- Additional positioning spring absorbs relative movements
- Air tight connection

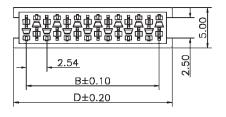


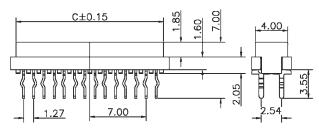
Outline Dimensions with locking



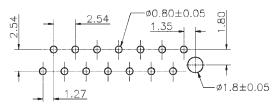


Outline Dimensions without locking





PCB Layout



Standard Types

Part Number	Pin Count	А	В	С	D
MBS-6-T1-LL-*	6	12.24	6.35	8.14	9.54
MBS-8-T1-LL-*	8	14.78	8.89	10.68	12.08
MBS-10-T1-LL-*	10	17.32	11.43	13.22	14.62
MBS-12-T1-LL-*	12	19.86	13.97	15.76	17.16
MBS-14-T1-LL-*	14	22.40	16.51	18.30	19.70
MBS-16-T1-LL-*	16	24 94	19.05	20.84	22 24

Part Number	Pin Count	А	В	С	D
MBS-4-T1-LL-*	4	9.70	3.81	5.60	7.00
MBS-18-T1-LL-*	18	27.48	21.59	23.38	24.78
MBS-20-T1-LL-*	20	30.02	24.13	25.92	27.32
MBS-22-T1-LL-*	22	32.56	26.67	28.46	29.86
MBS-24-T1-LL-*	24	35.10	29.21	31.00	32.40
MBS-26-T1-LL-*	26	37.64	31.75	33.54	34.94



Insulation Resistance: 1,000M Ω min.

Withstanding Voltage: 500V ACrms for 1 minute

Contact Resistance: 20m Ω max. Current Rating: 1.0A AC/DC 30V AC/DC Voltage Rating: Operating Temp. Range: -40°C to +105°C

Materials and Finish

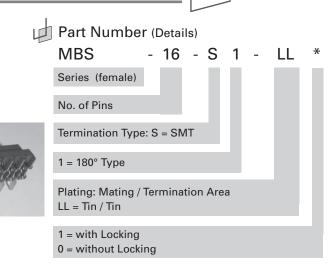
Insulator: High Temperature Plastic UL94V-0

Contacts: Phosphor Bronze

Plating: Tin over Nickel (matt finish)

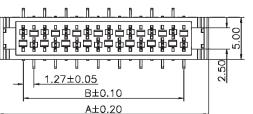
Features

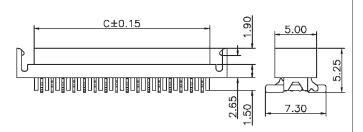
- 1.27mm staggered centre line
- Additional positioning spring absorbs relative movements
- Air tight connection



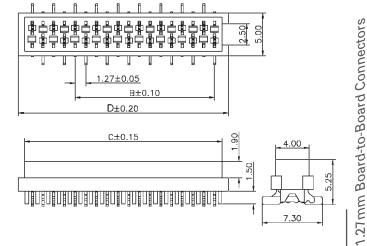
Outline Dimensions with locking







Outline Dimensions without locking



PCB Layout

Standard Types

Part Number	Pin Count	А	В	С	D
MBS-6-S1-LL-*	6	12.24	6.35	8.14	9.54
MBS-8-S1-LL-*	8	14.78	8.89	10.68	12.08
MBS-10-S1-LL-*	10	17.32	11.43	13.22	14.62
MBS-12-S1-LL-*	12	19.86	13.97	15.76	17.16
MBS-14-S1-LL-*	14	22.40	16.51	18.30	19.70
MBS-16-S1-LL-*	16	24.94	19.05	20.84	22.24

Part Number	Pin Count	А	В	С	D
MBS-4-S1-LL-*	4	9.70	3.81	5.60	7.00
MBS-18-S1-LL-*	18	27.48	21.59	23.38	24.78
MBS-20-S1-LL-*	20	30.02	24.13	25.92	27.32
MBS-22-S1-LL-*	22	32.56	26.67	28.46	29.86
MBS-24-S1-LL-*	24	35.10	29.21	31.00	32.40
MBS-26-S1-LL-*	26	37.64	31.75	33.54	34.94

Series MatchCon 180° Male Box Header, (1.27mm Pitch) TH



Specifications

Insulation Resistance: 1,000M Ω min.

Withstanding Voltage: 500V ACrms for 1 minute

Contact Resistance: 20m Ω max. **Current Rating:** 1.0A AC/DC Voltage Rating: 30V AC/DC Operating Temp. Range: -40°C to +105°C

Materials and Finish

Insulator: High Temperature Plastic UL94V-0

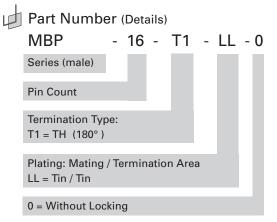
Contacts: Phosphor Bronze

Plating: Tin over Nickel (matt finish)

Features

- 1.27mm staggered centre line
- Additional positioning spring absorbs relative movements
- Air tight connection

1.27





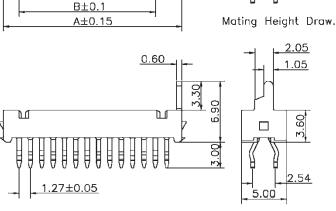
PCB Layout

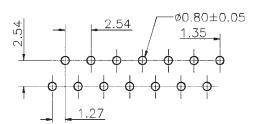


Outline Dimensions 180°

54±0.05







Standard Types

Part Number	Pin Count	А	В
MBP-6-T1-LL-0	6	9.74	5.08
MBP-8-T1-LL-0	8	12.28	7.62
MBP-10-T1-LL-0	10	14.82	10.16
MBP-12-T1-LL-0	12	17.36	12.70
MBP-14-T1-LL-0	14	19.90	15.24
MBP-16-T1-LL-0	16	22.44	17.78

Part Number	Pin Count	А	В
MBP-4-T1-LL-0	4	7.20	2.54
MBP-18-T1-LL-0	18	24.98	20.32
MBP-20-T1-LL-0	20	27.52	22.86
MBP-22-T1-LL-0	22	30.06	25.40
MBP-24-T1-LL-0	24	32.60	27.94
MBP-26-ST1-LL-0*	26	35.14	30.48



Specifications

Insulation Resistance: 1,000M Ω min.

Withstanding Voltage: 500V ACrms for 1 minute

Contact Resistance: 20m Ω max. **Current Rating:** 1.0A AC/DC Voltage Rating: 30V AC/DC Operating Temp. Range: -40°C to +105°C

Materials and Finish

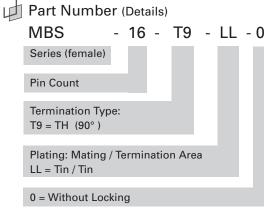
Insulator: High Temperature Plastic UL94V-0

Contacts: Phosphor Bronze

Plating: Tin over Nickel (matt finish)

Features

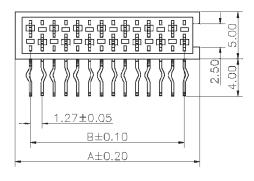
- 1.27mm staggered centre line
- Additional positioning spring absorbs relative movements
- Air tight connection

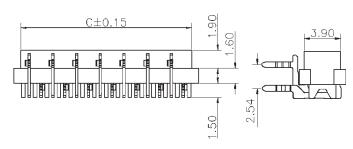




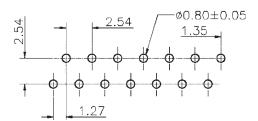


Outline Dimensions (90°)









Standard Types

Part Number	Pin Count	А	В
MBS-6-T9-LL-0	6	9.74	5.08
MBS-8-T9-LL-0	8	12.28	7.62
MBS-10-T9-LL-0	10	14.82	10.16
MBS-12-T9-LL-0	12	17.36	12.70
MBS-14-T9-LL-0	14	19.90	15.24
MBS-16-T9-LL-0	16	22.44	17.78

Part Number	Pin Count	А	В
MBS-4-T9-LL-0	4	7.20	2.54
MBS-18-T9-LL-0	18	24.98	20.32
MBS-20-T9-LL-0	20	27.52	22.86
MBS-22-T9-LL-0	22	30.06	25.40
MBS-24-T9-LL-0	24	32.60	27.94
MBS-26-ST9-LL-0	26	35.14	30.48

Series MatchCon 90° Male IDC Paddle Type (1.27mm Pitch) TH



Specifications

Insulation Resistance: 1,000M Ω min.

Withstanding Voltage: 500V ACrms for 1 minute

Contact Resistance: 20m Ω max. **Current Rating:** 1.0A AC/DC Voltage Rating: 30V AC/DC Operating Temp. Range: -40°C to +105°C

Materials and Finish

Insulator: High Temperature Plastic UL94V-0

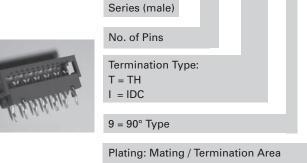
Contacts: Phosphor Bronze

Plating: Tin over Nickel (matt finish)

Features

- 1.27mm staggered centre line
- Additional positioning spring absorbs relative movements
- Air tight connection





Part Number (Details)

MCP

- 16 - TI

9 - LL

LL = Tin / Tin

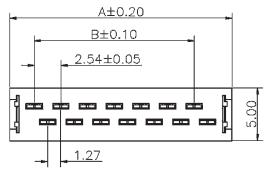
Applicable Cables

AWG 27 stranded wire, 1.27mm pitch

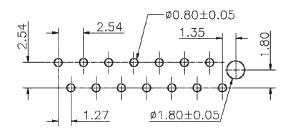
(e.g. DK**-*, see Section F)

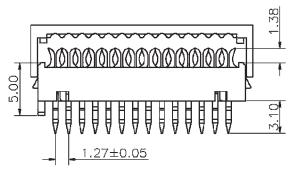


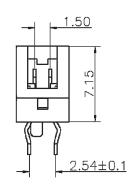
Outline Dimensions (TH 90°)











Standard Types

Part Number	Pin Count	А	В
MCP-6-TI9-LL	6	10.99	5.08
MCP-8-TI9-LL	8	13.53	7.62
MCP-10-TI9-LL	10	16.07	10.16
MCP-12-TI9-LL	12	18.61	12.70
MCP-14-TI9-LL	14	21.15	15.24
MCP-16-TI9-I I	16	23 69	17.78

Part Number	Pin Count	А	В
MCP-4-TI9-LL	4	8.45	2.54
MCP-18-TI9-LL	18	26.23	20.32
MCP-20-TI9-LL	20	28.77	22.86
MCP-22-TI9-LL	22	31.31	25.40
MCP-24-TI9-LL	24	33.85	27.94
MCP-26-TI9-LL	26	36.39	30.48



Specifications

Insulation Resistance: $1,000M\Omega$ min.

Withstanding Voltage: 500V ACrms for 1 minute

 $\begin{array}{lll} \mbox{Contact Resistance:} & 20m\Omega \mbox{ max.} \\ \mbox{Current Rating:} & 1.0A \mbox{ AC/DC} \\ \mbox{Voltage Rating:} & 30V \mbox{ AC/DC} \\ \mbox{Operating Temp. Range:} & -40^{\circ}\mbox{C to } +105^{\circ}\mbox{C} \end{array}$

Materials and Finish

Insulator: High Temperature Plastic UL94V-0

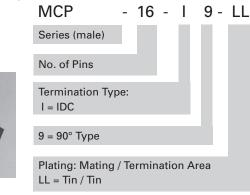
Contacts: Phosphor Bronze

Plating: Tin over Nickel (matt finish)

Features

- 1.27mm staggered centre line
- Additional positioning spring absorbs relative movements
- Air tight connection





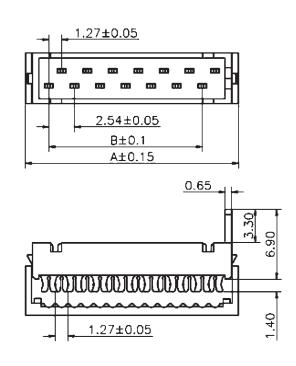
Applicable Cables

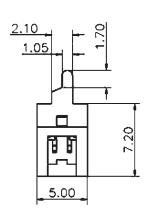
Part Number (Details)

AWG 27 stranded wire, 1.27mm pitch (e.g. DK**-*, see Section F)



Outline Dimensions (90°)





Standard Types

Part Number	Pin Count	А	В
MCP-6-I9-LL	6	10.99	5.08
MCP-8-I9-LL	8	13.53	7.62
MCP-10-I9-LL	10	16.07	10.16
MCP-12-I9-LL	12	18.61	12.70
MCP-14-I9-LL	14	21.15	15.24
MCP-16-I9-LL	16	23.69	17.78

Part Number	Pin Count	А	В
MCP-4-I9-LL	4	8.45	2.54
MCP-18-I9-LL	18	26.23	20.32
MCP-20-I9-LL	20	28.77	22.86
MCP-22-I9-LL	22	31.31	25.40
MCP-24-I9-LL	24	33.85	27.94
MCP-26-I9-LL	26	36.39	30.48